

Technical Data Sheet

March 2019 - V9

Caprocine

Caprocine is a mild and multi-functional ingredient for the cleansing of skin and scalp:

- **Caprocine** is an **anti-acne ingredient** that reduces sebum production and inhibits the growth of *Propionibacterium acnes*. It inhibits the 5a-reductase, a key enzyme in the regulation of sebum production.
- Caprocine reduces dandruff formation thanks to its anti-microbial activity against the yeast Malassezia furfur (Pityrosporum ovale), and it simultaneously reduces fatty scalp.
- Caprocine can act as **deodorant agent**, as it inhibits the growth of bacteria which are involved in the formation of body odour. Targeted germs are e.g. *Staphylococcus epidermidis*, *Bacillus subtilis*, *Micrococcus luteus*, as well as different Corynebacteria.
- **Caprocine** can help to **protect cosmetic formulations.** It can be combined with preservative boosters to enhance their performance or even substitute traditional preservatives.



The multitude of potential applications of Caprocine are highlighted by a range of example formulations, designed to care for the whole family:

ONE FOR EVERYONE anti-acne face cleanser, ONE FOR EVERYONE anti-dandruff shampoo, ONE FOR EVERYONE deodorant and ONE FOR EVERYONE moisturizing face lotion.

Functions

- Anti-acne and anti-seborrhoea
- Anti-dandruff
- Purifying and deodorizing
- Microbial protection of formulations

Applications

- Skin care
- Hair care
- Toiletries



Specifications and characteristics

INCI name	Capryloyl Glycine			
CAS reg. N°				
Recommended pH of use	4.0 - 7.0			
Recommended use level	0.5 to 2.0 %			
Appearance	White or almost white crystalline powder			
Melting point	106 - 111 °C			
Purity (HPLC)	Min. 99.0 area-%			
Content (HPLC)	98.0 – 102.0 wt%			
Loss on drying	Max. 0.5 wt%			
Sulphated ash	Max. 0.5 wt%			
Acid value	265 – 300 mg KOH/g			
Regulatory status	Globally approved; safety and regulatory data are available upon request			
Origin, ISO 16128-2	SO 16128-2 Naturality index: 0.687 "derived-natural", 80 % renewable carbon (of total carbon)			
Chemical structure HO HO O H O O O O O O O O				



March 2019 – V9

Caprocine

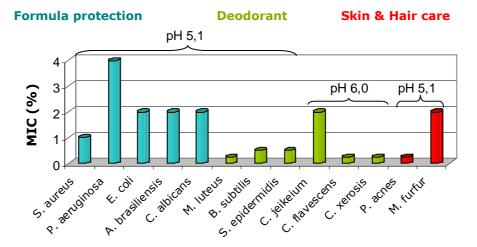
Performances

Antimicrobial effects

Caprocine inhibits the growth of a multitude of micro-organisms. The corresponding minimum inhibitory concentrations (MIC) were determined in suspension at pH 5.1. The tests on *Corynebacteria* were carried out at pH 6, because these microbes do not grow at pH < 6 (see graph below).

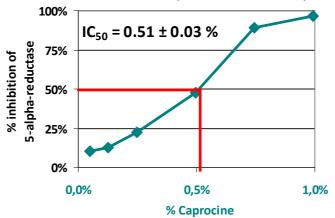
Caprocine inhibits the growth of microbes that play a role in the formation of body odour. It can therefore be regarded as an interesting additive for deodorant formulations. Thanks to its inhibiting effects on the growth of *Malassezia Furfur* and *Propionibacterium acnes*, Caprocine can further support the treatment of acne and dandruff via this second mechanism.

Caprocine also prevents the growth of all common test organisms used in microbial challenge tests. It can therefore be considered as a **co-protecting agent for cosmetic formulations**. **Caprocine** can be beneficially combined with preservative boosters for enhanced activity, such as e.g. the eco-sourced alkanediol **A-Leen 5**.



Inhibition of 5-α-reductase

Caprocine inhibits the 5a-reductase, a key enzyme in the **regulation of sebum production**. The IC_{50} -value of Caprocine was determined in an in-vitro assay on the isolated enzyme:



Caprocine can therefore reduce the formation of sebum in sebaceous glands. Skin and scalp become less greasy, and those microbes that are consuming sebum grow less. This concerns e.g. the dandruff forming yeast *Malassezia Furfur*, and the acne-forming bacterium *Propionibacterium acnes*.



Technical Data Sheet

March 2019 - V9

Caprocine

Co-preservation effect

The efficacy of **Caprocine** as co-preservative was confirmed in a challenge test according to ISO 11930. The amount of test germs present in the formulation was checked after 7, 14 and 28 days. The variations in the numbers of colony forming units (cfu) are presented below in a logarithmic form. The following O/W-emulsion (pH 5.5) was tested:

Phase	Ingredient	INCI name	%
A	Water	Aqua	ad 100
	Xanthan Gum ⁽¹⁾	Xanthan Gum	0.5
	Caprocine (2)	Capryloyl Glycine	0.0 or 2.0
	A-leen 5 ⁽²⁾	Pentylene Glycol	2.0
В	Emulgade PL 68/50 (3)	Cetearyl Glucoside (and) Cetearyl Alcohol	5.0
	Lipex Sheasoft (4)	Butyrospermum Parkii (Shea) Butter	3.0
	Lipovol J ⁽⁴⁾	Simmondsia Chinensis (Jojoba) Oil	3.0
	Lipovol HNO (4)	Corylus Americana (Hazel) Seed Oil	3.0
С	Bioxan T70 ⁽⁵⁾	Tocopherol	0.1
D	10 % aq. Citric acid	Citric Acid (and) Aqua	ad pH 5.5

Raw material suppliers

(1) Jungbunzlauer
(2) Minasolve

(3) BASF

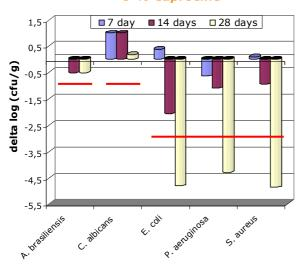
(5) BTSA

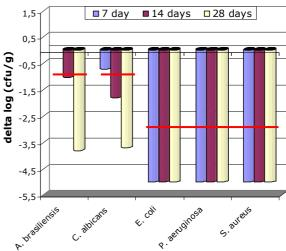
(4) Aarhus Karlshamn (AAK)

Results of the microbial challenge tests*:

0 % Caprocine

2 % Caprocine





— ISO 11930 requirements for log cfu reduction after 28 days (criteria A) *Results within experimental error of 0.5 delta log (cfu/g)

Caprocine protects the tested O/W-emulsion. Hence it acts synergistically with the bio-based boosting agent **A-Leen 5**. The tested formulation fulfils criteria A of the norm ISO 11930.



Technical Data Sheet

October 2018 - V8

Caprocine

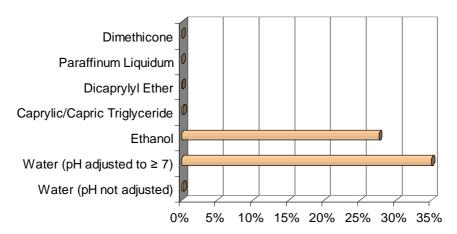
Formulation guidelines

Caprocine is a slightly water-soluble powder. The ingredient is preferably dissolved in the aqueous phase of formulations under its carboxylate form. This can be achieved by adjusting the pH with a base to > 7. Heating may speed up complete dissolution, but is not necessary, if the pH is kept at a sufficiently high value. Alternatively, Caprocine can be dissolved in hot water.

Caprocine at a use level of about 2 % increases significantly the viscosity of a Xanthan gum gel, allowing for using less of the gum in the formulation. To achieve a uniform product, an aqueous solution premix of **Caprocine** is preferably added after the thickening agent has been fully hydrated.

Caprocine is most effective at pH 4-7. The pH of the final formulations should therefore be adjusted within this range for optimum efficacy. **Caprocine** is active only in its neutral acidic form. Higher pH-levels will therefore necessitate higher concentrations of **Caprocine** for achieving similar effects compared to lower pH.

Solubility in cosmetic solvents



Bibliography

- Thiboutot D et al. Activity of the Type 1 5- α -Reductase Exhibits Regional Differences in Isolated Sebaceous Glands and Whole Skin, Journal of Investigative Dermatology **1995**, vol. 105, 209–214.
- Boon N et al. Characterization of Staphylococcus and Corynebacterium Clusters in the Human Axillary Region, PLOS One **2013**, vol. 8 (8), e70538.
- James AG et al. *Microbiological and biochemical origins of human foot malodour*, Flavour and Fragrance Journal **2013**, vol. 28, 231–237.